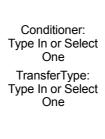
## 第43回全日本実業団産業別選手権大会 予選




Oil Pattern Distance: 42 Feet 50 uL **Reverse Brush Drop:** 42 Feet Oil Per Board: **Forward Oil Total: Reverse Oil Total: Volume Oil Total:** 14.6 mL 14.4 mL 29 mL Forward Boards Crossed: 292 Boards **Reverse Boards Crossed:** 288 Boards **Total Boards Crossed:** 580 Boards

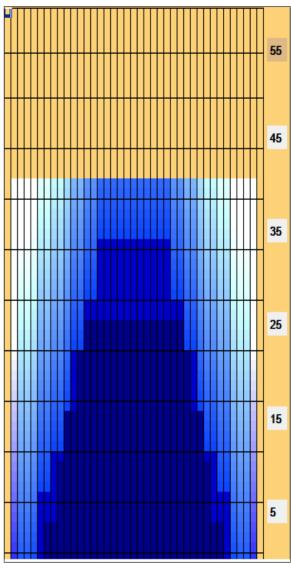
	Start	Stop	Loads	Speed	Crossed	Start	End	Feet	T.Oil
1	3L	3R	2	14	70	0.0	1.9	1.9	3500
2	5L	5R	1	14	31	1.9	3.8	1.9	1550
3	7L	7R	2	18	54	3.8	8.9	5.1	2700
4	9L	9R	2	18	46	8.9	14.0	5.1	2300
5	10L	10R	2	18	42	14.0	19.1	5.1	2100
6	12L	12R	2	22	34	19.1	25.3	6.2	1700
7	13L	13R	1	22	15	25.3	28.4	3.1	750
8	2L	2R	0	22	0	28.4	35.0	6.6	0
9	2L	2R	0	26	0	35.0	42.0	7.0	0
	$\leftrightarrow$	Forw	ard R	everse	More				

	Start	Stop	Loads	Speed	Crossed	Start	End	Feet	T.Oil
1	2L	2R	0	30	0	42.0	36.0	-6.0	0
2	15L	15R	2	22	22	36.0	29.8	-6.2	1100
3	13L	13R	2	18	30	29.8	24.7	-5.1	1500
4	11L	11R	3	14	57	24.7	18.8	-5.9	2850
5	10L	10R	2	14	42	18.8	14.9	-3.9	2100
6	8L	8R	2	14	50	14.9	11.0	-3.9	2500
7	6L	6R	3	10	87	11.0	6.8	-4.2	4350
8	2L	2R	0	10	0	6.8	0.0	-6.8	(





Forward



Item	3L-7L:18L-18R	8L-12L:18L-18R	13L-17L:18L-18R	18L-18R:17R-13R	18L-18R:12R-8R	18L-18R:7R-3R
Description	Outside Track:Middle	Middle Track:Middle	Inside Track:Middle	MIddle: Inside Track	Middle:Middle Track	Middle:Outside Track
Track Zone Ratio	6.19	1.67	1.03	1.03	1.67	6.19

